

www.uic.com

email: universal@uic.com

AMERICAS Tel. 1-800-432-2607 or

Tel. +1-607-779-7522

CHINA, SHENZHEN

Tel. +86-755-2685-9108

CHINA, SHANGHAI

Tel. +86-21-6495-2100

EUROPE

Tel. +421-2-4930-96-60

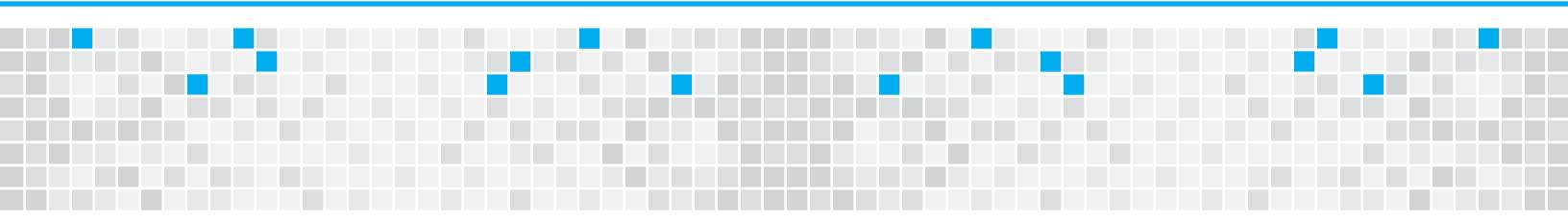
©2016 Universal Instruments Corporation. All rights reserved. All specifications are subject to change.

MC-5792B 02/17





the enduring standard





## Generation 88HT

# for through-hole automation

## **Proven History**

Value-driven evolution

### Designed to maximize your investment for long-term productivity

Through-hole technology remains vital in electronics manufacturing. The mobile market is driving power conversion, the "green" revolution is driving SSL and LED lighting, and emerging economies are driving white goods. Refined through decades of experience, Universal Instruments' through-hole lineup continues to stay one step ahead of the growing demands of the industry.

The Generation 88HT series is designed to meet the newest industry challenges head-on, built off the highly successful Generation 88 series with improvements yielding higher throughput, improved reliability and increased capability. These enhancements are also available as an upgrade package to preserve Universal's platform philosophy and provide best-in-class investment protection. Universal continues to ensure its solutions will meet the needs of today and into the future.



### Leveraging the benefits of automation

Product complexity is increasing and designs are rapidly evolving to meet performance demands, creating a fast-moving target for electronics manufacturers. In this new era of electronics assembly, manufacturers must take advantage of the cost, yield and productivity benefits afforded by automation.

Universal's Radial 88HT automates the insertion of tape-packaged radial components faster and more reliably than manual processes. In addition, Universal offers complementary pin-in-paste odd-form, surface mount odd-form, and complex back-end automation solutions to help alleviate the need for manual assembly processes in any production environment.

### The enduring standard for through-hole automation

Easy to use and maintain with exceptional reliability built in – that's Generation 88HT. This stability is complemented by real speed and cost advantages delivered directly to your shop floor. And, with flexible machine configurations to exactly match your application requirements, you'll be sure to get the most out of your Universal through-hole solution.













### Achieve high productivity in any environment

- Consistently high performance
- Flexibility to handle any application

### Streamline changeover for high-mix

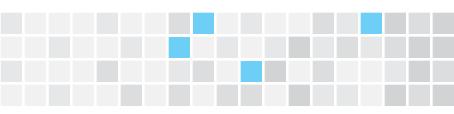
- Versatile machine configurations
- Flexible hardware and software tools

### Maximize ROI

- Designed to thrive in low-utilization environments
- Superior to manual assembly

### Enjoy lowest cost of operation and ownership

- Economical and environmentally friendly
- Built to maintain investment protection



## Adaptable Performance

### Achieve high productivity in any environment

### Consistently high performance

- Industry's highest real throughput
- World-class reliability (300 ppm Radial,
- 200 ppm Axial, 75 ppm Jumper Wire)
- Double Index feeder no speed de-rate for large components
- Alternate Feeder and Low Part Alert for continuous production
- Reels or ammo packs in any location enable sustained high-volume productivity

### Flexibility to handle any application

- Automate non-traditional odd-form components in tape, including LEDs, terminals, connectors, fuse holders and power resistors
- Lead span capabilities from single to quad-span (including 3.5mm span)
- Multiple clinch configurations for standard and high-density applications
- Programmable clinch height avoids SM components on high-density boards
- Tallest radial part capability (up to 27mm)
- Tallest axial top-side clearance (20mm)
- 360-degree insertion in 1-degree increments



### Streamline changeover for high-mix

### Versatile machine configurations

Up to 220 feeder locations enable multiple products on one machine

Axia


umper Wire

• Manual-load configuration improves product change efficiency

### Flexible hardware and software tools

- Easy-load dispense heads expedite part changes
- Component verification validates product setups







### Enjoy lowest cost of operation and ownership

### Economical and environmentally friendly

- 67% less electricity than alternative solutions
- True zero-scrap jumper wire insertion

### Built to maintain investment protection

- Upgradeable platform architecture with cost-effective, incremental enhancement
- packages (both hardware and software)
- Add-on/removable feeder stations to address changing production requirements
- Modular, quick-change tooling
- UPS Backup to protect against power spikes and brown-outs



Maximize ROI



### Superior to manual assembly

- SIgnificantly higher throughput
- - clinching deliver superior quality and yields



Address a full range of

through-hole applications

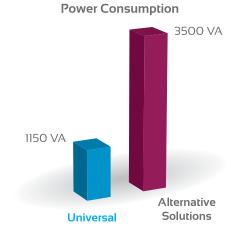


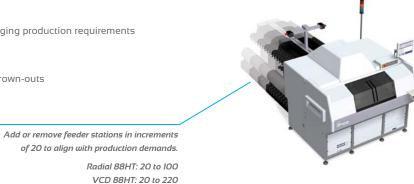
## **Exceptional Returns**


### Designed to thrive in low-utilization environments

- Achieve ROI in less than a year, even in low-utilization environments
- Typical machine can replace 4 or more operators per shift, application dependent

- · Component verification of component value and polarity before insertion, and automatic lead
- Enhanced ability to meet changing production volume requirements







## **Market-Driven**

### Optimized for today's growth markets

Universal's through-hole lineup and complementary, comprehensive technology portfolio will position you to efficiently build

virtually any product. Grow your customer base and easily adapt to the ever-changing electronics market demands.






### LED Signage / LED Illumination

- High-density 2.5mm-span
- Inward or outward clinching • V-groove inward clinch
- reduces LED twist Alternate Feeder enables
- non-stop operation
- Component replenishment without machine stoppage
- Manual load supports boards up to 800mm x 800mm



### LED Drivers / Fluorescent Ballasts

- Triple/Quad/3.5mm-span Programmable clinch and
- insertion heights 360-degree radial insertion
- Alternate Feeder enables
- non-stop operation Component replenishment
- without machine stoppage • Alternate location on guide
- jaw for density improvement




### Set-top Box / Game / Motherboard

- Triple/Quad/3.5mm-span • Widest component range –
- up to 27mm tall, no derate
- Programmable clinch and insertion heights
- 360-degree radial insertion
- Alternate Feeder enables non-stop operation
- Verification of capacitor polarity for improved yields

## Insert a full array of radial lead components

Maximize your efficiency, output and quality by eliminating manual insertion requirements. SIngle, Dual, Triple and Quad-Span configurations will have you tooled up for your next product, and you can keep on running by replenishing your components without a machine stoppage.



### Appliance (White Goods)

- Triple & Quad-Span
- Widest component range up to 27mm tall, no derate
- Programmable clinch and
- insertion heights • 360-degree radial insertion
- Alternate Feeder enables
- non-stop operation Component replenishment
- without machine stoppage
- Alternate location on guide jaw for density improvement



### **Power Conversion**

- Triple & Quad-Span
- Widest component range up to 27mm tall, no derate Programmable clinch and
- insertion heights
- Alternate Feeder enables non-stop operation
- Component replenishment without machine stoppage
- Alternate location on guide jaw for density improvement • High-power, large-lead axial
- tooling



### High-Mix Environments

- Dual/Triple/Quad-Span
- Widest component range up to 27mm tall, no derate
- Programmable clinch and insertion heights
- Expandable sequencer (20station increments)
- Alternate Feeder enables non-stop operation
- Alternate location on guide jaw for density improvement
- Component verification for improved yields

### Insert a full array of axial lead components and jumper wire diameters

Take on your next axial component with confidence, knowing that each

insertion has been verified to ensure correct polarity and value.

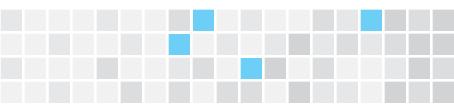




## **Unmatched Versatility**







## **Best-in-Class Portfolio**





### Flexible Radial sequencer/inserter for high productivity

The Radial 88HT brings a new level of productivity to radial component sequencing and

insertion, offering consistently high throughput regardless of component type.

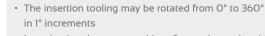
- Industry's highest real throughput (20,000 CPH)
- World-class reliability (300 ppm)
- Manual Load or Automatic PCB Load/Unload
- Multiple clinch options with programmable height to avoid damaging SM components
- Scalable production 20 to 100 inputs, (In-Line or Straight-Back)
- Single, dual, triple, and quad-span tooling
- Full range of insertion spans from 2.5mm to 10.0mm, including 3.5mm
- Widest component range up to 27mm tall with no derate
- Component value and polarity verification prior to insertion
- Intuitive, graphical operator environment

Radial 88HT Specifications	
Actual Throughput	20,000 cph
PCB Specifications (L x W)	Automated: 102 x 80mm to 483 x 406mm / Manual: 51 x 51mm to 600 x 600mm
Component Inputs	Expandable from 20 to 100 in increments of 20 (In-Line or Straight-Back configuration)
nsertion Pitch	Single-Span: 2.5mm Dual-Span: 2.5mm/5.0mm Triple-Span: 2.5mm/3.5mm/5.0mm or 2.5mm/5.0mm/7.5mm or 5.0mm/7.5mm/10.0mm Quad-Span: 2.5mm/5.0mm/7.5mm/10.0mm Programmable clinch and insertion height
Reliability	Single/Dual-Span: 300 ppm or better / Triple/Quad-Span: 400 ppm or better
PCB Exchange Time	Pass-Thru: 2 seconds / Manual: 0 seconds
Electrical Requirements	Single-phase AC 180–246 V, 1150 VA, 47–63 Hz with UPS backup

### NEW for Radial 88HT

- 3.5mm triple-span and guad-span tooling
- Cardboard detector stops faulty components
- Precision pusher guides component during insertion
- Bad Clip Bypass

### 360° Insertion Angle



• Insertion heads are servo-driven for precise and rapid component insertion



### Sequencer Configuration Options

- Available in-line or straight-back configurations to
- accommodate a variety of factory layouts
- Expandable from 20 stations up to 100 stations in 20-
- station increments

### **Radial Head Tooling Options**

• Triple-Span: 2.5/3.5/5.0, 2.5/5.0/7.5, 5.0/7.5/10.0mm • Quad-Span: 2.5/5.0/7.5/10.0mm

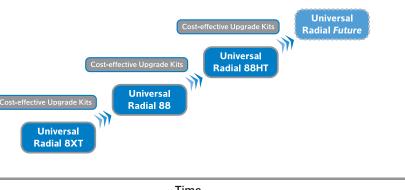
### Protect your investment, grow your capabilities

Universal's platform philosophy helps you maintain your competitive advantage with incremental software, hardware and infrastructure upgrades that bring your insertion machines to highest level of performance and reliability at a fraction of the cost of purchasing new machines.

### Seamlessly upgrade to:

- Latest software levels
- Latest hardware
- Latest productivity features
- Current support and

warranty levels



### Servo-Driven Axis



- Radial 88HT utilizes servo-driven axis to improve speed, accuracy and reliability
- Maintains consistently high performance

Performance

Reduces maintenance and setup requirements

### **Component Feeding**



- Sequencer feeds components to machine from reels or ammo packs
- · Jam-resistant design, alternate feeder and doubleindex feeders for higher speed and throughput

### **Odd-form Component Capability**



- Automate non-traditional odd-form components in tape, including LEDs, terminals, connectors, fuse holders, power resistors and eyelets
- Improve quality and output/floor space, reduce costs



• Single-Span: 2.5mm • Dual-Span: 2.5/5.0mm

## **Upgrade and Benefit**



Time



### **Component Verifier**

- On-line verification of value and polarity of the components prior to insertion
- Reduces the risk of inserting defective, out-ofsequence or incorrectly oriented components.

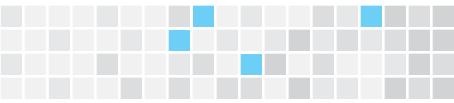
### Green Machine

- Radial 88HT is the most economical radial insertion machine available with the lowest utility costs for electrical requirements
- 67% less electricity than alternative solutions



### **Board Handling Options**

- Automatic PCB load/unload reduces operator dependency for higher-volume environments
- Manual PCB load/unload streamlines high-mix production and supports extra-large PCBs



## **Best-in-Class Portfolio**



### **VCD 88HT**

### High-performance Axial sequencer/inserter for demanding production

The VCD 88HT combines established reliability and outstanding performance for fast,

efficient sequencing and insertion of axial components and jumper wires in one process.

- Industry's highest real throughput (20,100 CPH)
- World-class reliability (200 ppm)
- Manual Load or Automatic PCB Load/Unload
- 20mm part top-side clearance on PCB
- Programmable clinch height to avoid damaging SM components
- Scalable production 20 to 220 inputs
- Component replenishment without machine stoppage
- Dual-part detector to sense 2 parts on chain
- Component value and polarity verification prior to insertion
- Intuitive, graphical operator environment

VCD 88HT Specifications		
Actual Throughput	20,100 cph	
PCB Specifications (L x W)	Automated: 102 x 80mm to 483 x 406mm / Manual: 51 x 51mm to 600 x 600mm	
Component Inputs	Expandable from 20 to 220 in increments of 20	
Insertion Span	High-Density: 5.00–22.02mm High-Reliability: 7.62–22.48mm (optional kit up to 24.00mm) Large-Lead: 7.62–21.77mm	
Topside PCB Clearance	20.0mm	
Clinch Angle	O° to 45°, programmable height	
Reliability	200 ppm or better	
PCB Exchange Time	Pass-Thru: 2 seconds / Manual: 0 seconds	
Electrical Requirements	Single-phase AC 180–246 V, 1150 VA, 47–63 Hz with UPS backup	

### Axial Head Tooling Options

- Any application, field reconfigurable
- High-density 5.0mm supports tighter spans
- High-reliability 7.62mm supports wide range of spans
- Large-lead 7.62mm supports larger wire diameters

### Multi-Component Sense



Ensures consistently high outgoing board quality



### Expandable Sequencer

- Expandable from 20 stations up to 220 stations in 20-
- station increments
- Reduces changeover time for multiple products
- Supports changing production demands

### **Component Feeding**



- ammo packs or jumper wire spools Enables component replenishment without machine
- stoppage



- Utilizes a precise, servo-driven wire feed mechanism • Feeds the exact length of wire required for insertion
- and clinching in the board without any scrap leads
- Eliminates waste and lowers productions costs

### Wipe Clinch

Zero Scrap



- Wipe-only, servo-controlled clinch • Programmable clinch angles from 25° to 75°
- *NEW* programmable clinch height avoids SM
- components on PCB bottom side



- World-class reliability (75 ppm)

- Insertion spans from 5mm to 33mm
- Intuitive, graphical operator environment

Jumper Wire 88 Specifications		
Actual Throughput	30,300 cph	
PCB Specifications (L x W)	Automated: 102 x 80mm	
Wire Diameter	0.6 and .8mm (optional 0	
Insertion Span	5.0–33.0mm	
Topside PCB Clearance	6.0mm	
Clinch Angle	25° to 75°, programmable	
Reliability	75 ppm or better	
PCB Exchange Time	Pass-Thru: 2 seconds / M	
Electrical Requirements	Single-phase AC 180–246	

## **Designed for Success**

### Jumper Wire 88

### High-reliability jumper wire insertion with zero waste

The Jumper Wire 88 inserts a full range of wire spans from bulk input packages at industry-

leading rates with zero wire scrap, delivering superior price performance and yields.

• Industry's highest real throughput (33,000 CPH)

- Manual Load or Automatic PCB Load/Unload
- No waste, zero-scrap insertion
- Programmable clinch height to avoid damaging SM components
- Flexible production wide range of wire spans without changing tooling
- Programmable clinch angles 25° to 75° from vertical

to 483 x 406mm / Manual: 51 x 51mm to 600 x 600mm

0.45, 0.50, 1.0mm)

heiah

Manual: O seconds

46 V, 1150 VA, 47–63 Hz with UPS backup



### Servo-Driven Wire Feeding

- Delivers precise feed lengths into the insertion head to eliminate scrap
- Accommodates a complete range of wire diameters
- Provides reliable, repeatable performance



### Long Tool Life

- Robust tooling endures an extensive life span
- Hardened carbon steel in high-wear areas
- 10M 15M insertion cycles, depending on the material composition of the wire being utilized

